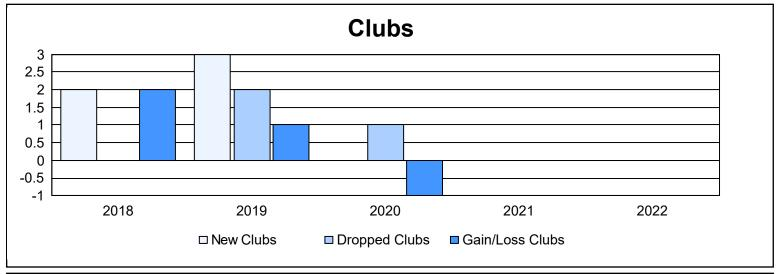
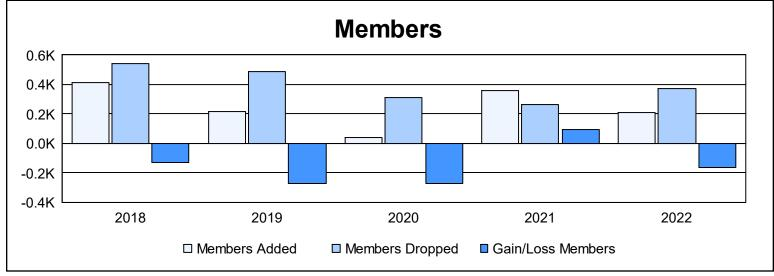
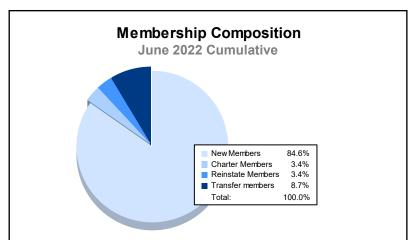
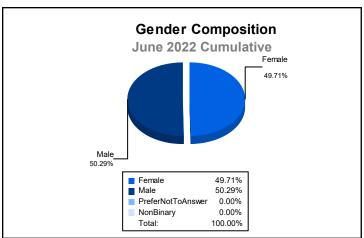
District 385 As of June 2022 Cumulative

Year	New Clubs	Dropped Clubs	Gain/ Loss Clubs	New Members	Charter Members	Reinstate Members	Transfer Members	Total Member Added	Total Members Dropped	Gain/ Loss Members
2017-2018	2	0	2	264	124	12	15	415	542	-127
2018-2019	3	2	1	81	108	7	21	217	489	-272
2019-2020	0	1	-1	0	17	2	19	38	312	-274
2020-2021	0	0	0	293	19	14	33	359	265	94
2021-2022	0	0	0	176	7	7	18	208	373	-165
Average	1	1	0	163	55	8	21	247	396	-149









MBR0065 Page 2 of 2 4/10/2023 8:12:58AM